




was removed from sewer lines in your area

Cooking oil and grease stick to the insides of your sewer pipes. Over time, grease buildup can clog the entire sewer line.



Prevent sewer overflows!

Keep fats, oils and greases out of your drains Turn this over to learn how





was removed from sewer lines in your area


Cooking oil and grease stick to the insides of your sewer pipes. Over time, grease buildup can clog the entire sewer line.




Prevent sewer overflows!

Keep fats, oils and greases out of your drains Turn this over to learn how







Pouring grease or used cooking oil into your sink is prohibited!

DON'T

Don't pour cooking oil, grease or greasy food down the drain.

Don't use hot water and soap to wash grease down the drain! It will cool and harden in the sewer line.



Pour cooled grease into disposable containers or directly into the garbage if it's solidified.

Wipe away any residual grease or oil on dishes, pots or pans with a paper towel before washing them.









For more information and disposal sites for large quantities of grease, call:



Union Sanitary District (510) 477-7500 www.unionsanitary.com

Pouring grease or used cooking oil into your sink is prohibited!

DON'I

Don't pour cooking oil, grease or greasy food down the drain.

Don't use hot water and soap to wash grease down the drain! It will cool and harden in the sewer line.

D(•)

Pour cooled grease into disposable containers or directly into the garbage if it's solidified.

Wipe away any residual grease or oil on dishes, pots or pans with a paper towel before washing them.





Union Sanitary District (510) 477-7500 www.unionsanitary.com







